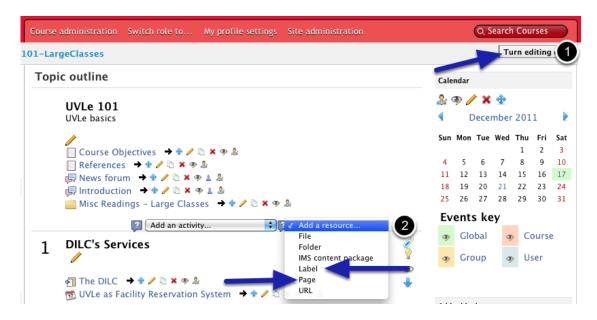
## **Adding Mathematical Equations**

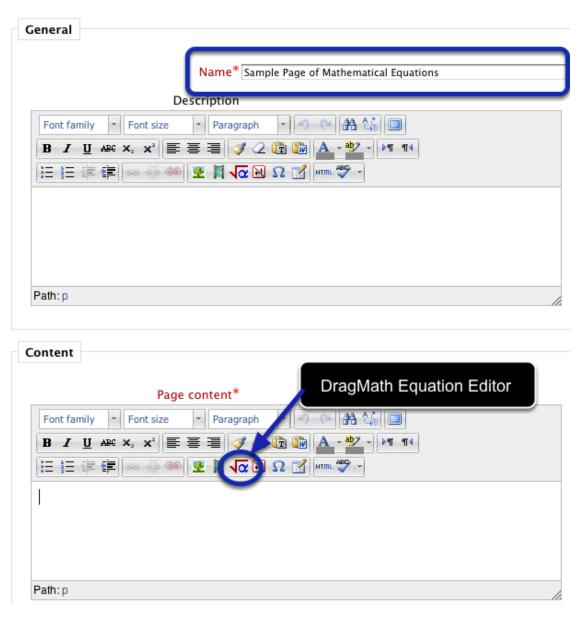
This page walks you through the steps in adding mathematical expressions on UVLe.

## **Enable Editing and Add a Resource**



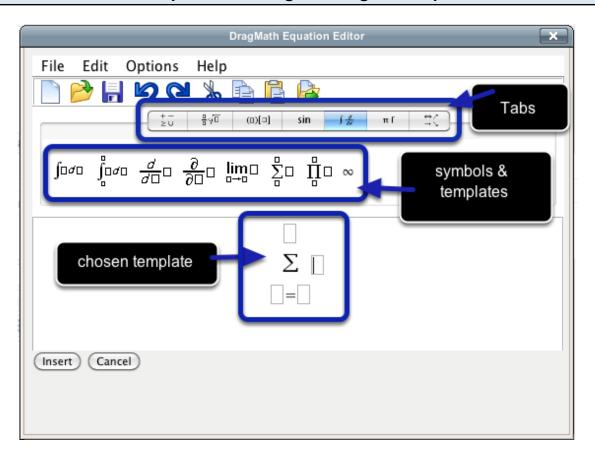
Enable editing by clicking on (1) "Turn editing on" and (2) Add a resource. Mathematical expressions can be added at least through Label or through a Page. The Page is used when you want to display the equation right on the main page. Use Page if you want to add a separate, more elaborate page with mathematical expressions.

## ■Adding a new Page



In **Adding a new Page**, the **Name** of the page is required. Click on **DragMath Equation Editor** icon to start writing your equation on UVLe.

## Typing in a mathematical expression using the DragMath Equation Editor



The DragMath Equation Editor has tabs that group expressions into cluster. Once a tab is chosen, it will displate symbols and templates that can be dragged into the text.

Once the equation has been written, click on **Insert**. The **code** of the mathematical expression will then be displayed in the Page content. Save the page when done.